



INDUSTRY LEADING

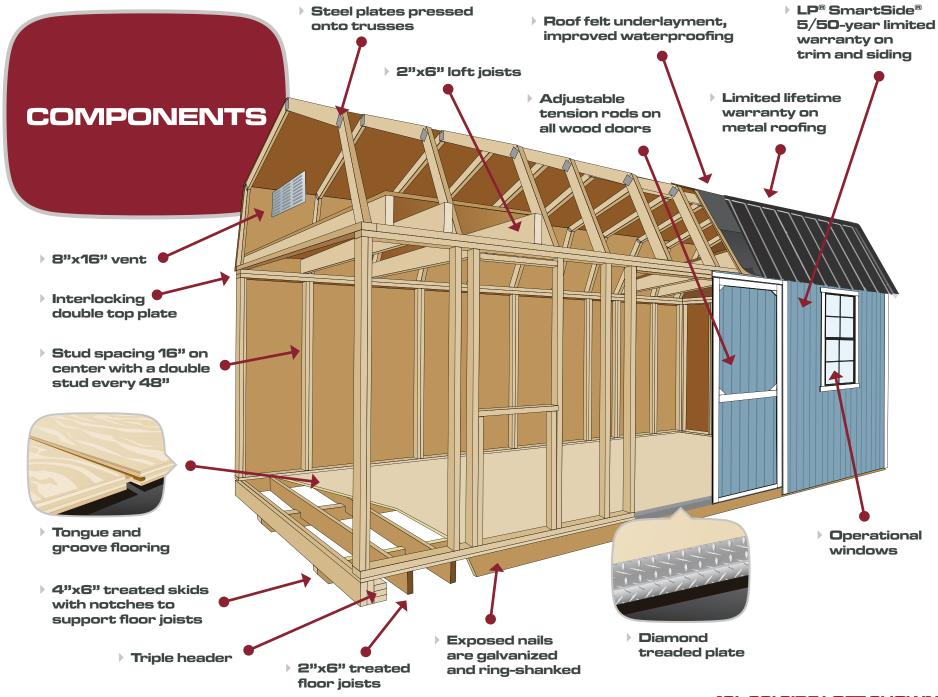
**10-YEAR WARRANTY** 

ELECTRIC & INSULATION FREE PREMIUM METAL

OPTIONS AVAILABLE

ROOF UPGRADE

QBIUSA.com





INDUSTRY LEADING
10-YEAR
WARRANTY

**ELECTRIC & INSULATION**OPTIONS AVAILABLE

NO CREDIT CHECK
NO DEPOSIT

FREE
PREMIUM METAL
ROOF UPGRADE

#### THE **GUARANTEED BEST VALUE**

We offer the **BEST VALUE** in portable buildings by providing: Exceptional Customer Service, Superior Building Components, Great Prices, Unique Options, and most importantly the Longest Warranty in the industry. Our unprecedented commitment is a **10-YEAR WARRANTY** provided on all new buildings. These qualities ensure our customers the Guaranteed Best Value in the industry.

#### • EXCEPTIONAL CUSTOMER SERVICE

Quality Buildings provides exceptional customer service by using professional employees that are all working towards the same goal of taking care of you, the customer.

## SUPERIOR BUILDING COMPONENTS

If you compare our components with any other portable building manufacturer, you will quickly see that our building components exceed the competition. Some points to compare:

- We **ONLY** use 2x6 treated floor joists on **ALL** buildings (**NO** 2x4s used on floor joists).
- We ONLY use 2x6 or 2x8 (14' wide buildings) material for loft joists (NO 2x4s used on loft joists).
- We use tongue and groove flooring.
- We are the ONLY company to have a TRIPLE header to safely and properly deliver your building.
- We use **ROOF FELT UNDERLAYMENT** under our roofing.

Proud Member of



#### • GREAT PRICES

Quality Buildings offers great pricing on all of our buildings. We are pleased to announce with this catalog that we now offer:



- > FREE PREMIUM METAL ROOF UPGRADE
- MONTHLY SALES SPECIAL See dealer or scan QR code for details.

#### **UNIQUE OPTIONS**

Quality Buildings offers unique options for your portable building needs. We have:



- > RESIDENTIAL GRADE INSULATION PACKAGES
- ▶ **RESIDENTIAL GRADE** DOUBLE PANE WINDOWS
- ELECTRICAL PACKAGES AND MANY MORE Scan QR code for details.

#### • 10-YEAR WARRANTY

Quality Buildings offers an industry leading **10-YEAR WARRANTY** on all new buildings. This warranty is **TWICE** as long as our closest competitors.

> 5/50-YEAR
LIMITED
WARRANTY
ON TRIM
AND SIDING







# STUDIO

- > 8' rear wall height
- ▶ 10' front wall height
- 3' full-glass steel entry door
- Transom single pane windows across the top
- 3'x3' single pane windows











With Uptown Siding



#### **GARAGE**

- ▶ 8' side wall height
- ▶ 8'x7' roll up door
- > 3' steel entry door



#### UTILITY

- 6' 5" side wall height
- > 8' wide buildings have 4' door opening
- Over 8' wide buildings have 6' door opening

# **UTILITY**

- 8' wide buildings have4' door opening
- Over 8' wide buildings have 6' door opening
- Buildings 16' and longer come standard with 8' sidewalls and 6' 6" tall double doors
- Buildings less than 16' long come standard with 6' 5" sidewalls and 6' tall double doors







Two windows



- ▶ Two transom windows
- ▶ Wainscoting



- ▶ Walk-thru door w/window
- Two windows
- Wainscoting
- Dormer



- ▶ 8' side wall height
- Wainscoting





# LOFTED CLASSIC

- 6' 5" side wall height
- Includes one 4' loft
- Loft joists are 2"x6" 14' wide has 2"x8"
- 8' wide buildings have 4' door opening
- Over 8' wide buildings have 6' door opening



#### SIDE LOFT

- ▶ 6' 5" side wall height
- Two 4' lofts and two 2'x3' single pane windows
- Loft joists are 2"x6" 14' wide has 2"x8"
- 12' long buildings have 4' door opening
- → 16³ and longer buildings have 6³ door opening



#### CLASSIC

- 4' side wall height
- 8' wide buildings have4' door opening
- Over 8<sup>1</sup> wide buildings have 6<sup>1</sup> door opening











One window

- Wainscoting
- ▶ Transom windows
- Wainscoting
- Dormer

▶ Shutters



#### **OFFICE**

#### with Corner Porch Option

- 6' 5" side wall height
- Three 2'x3' single pane windows
- 3' steel entry door with window
- 8' porches on buildings 18' to 42' long
- 12' porches only available on buildings 30' and longer
- Dne porch loft and one 4' loft



#### **OFFICE**

#### with Side Porch Option

- 6' 5" side wall height
- Three 2'x3' single pane windows
- 3' steel entry door with window
- 8' porches on buildings18' to 42' long
- 12' porches only available on buildings 30' and longer
- One porch loft and two 4' lofts

# OFFICE/ CABIN

- 6'5" side wall height
- Two 4' lofts and three 2'x3' single pane windows
- Loft joists are 2"x6" 14' wide has 2"x8"
- 3' steel entry door with window



- Double pane windows
- ▶ Porch railing
- Shutters



Double pane windows



Double pane windows



- Wainscoting
- ▶ Porch railing
- Shutters
- Dormer



- Wainscoting
- ▶ Porch railing
- ▶ Shutters
- Dormer



ASK ABOUT OUR GUARANTEED BEST VALUE

INDUSTRY **LEADING** 10-YEAR WARRANTY

**ELECTRIC &** INSULATION **OPTIONS** AVAILABLE

> NO **CREDIT** CHECK NO **DEPOSIT**

**FREE PREMIUM METAL** ROOF **UPGRADE** 

prorated limited



▶ Shutters

# OPEN PORCH OFFICE/ **CABIN**\*

- 8' side wall height
- Three 2'x3' single pane windows
- 3' steel entry door with window



#### **OPEN PORCH OFFICE**

#### with Side Porch Option

- 8' side wall height
- Three 2'x3' single pane windows
- 3' steel entry door with window
- > 8' porches on buildings 18' to 42' long
- 12' porches only available on buildings 30' and longer



#### OPEN PORCH **OFFICE**

#### with Corner Porch Option

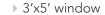
- > 8' side wall height
- ► Three 2'x3' single pane windows
- 3' steel entry door with window
- > 8' porches on buildings 18' to 42' long
- 12' porches only available on buildings 30' and longer





- ▶ Walk-thru door
- ▶ Porch railing







▶ With side porch option





















# **DOOR**OPTIONS

- Steel entry door available for 3' opening
- Single wood door available for 4' opening
- Double wood doors available for 6' opening





















- Package includes 12 gauge wiring, four plugs, two keyless lights, one switch and one breaker box, additional plugs and lights available
- Package not intended for residential, kitchen or bath use, plugs will be installed 48" from the floor

### PRE-DRILLED STUDS OPTION

- Pre-drilled studs are a new option that provide spaces for wiring in convenient spots throughout the building
- Bores can be drilled above walk-thru and double wood doors and below windows\*
  - \* Cannot be placed above windows or garage doors







29.5" standard pre-drilled bore height

- This option allows customers the opportunity to wire their building or hire an electrician
- This option does not include an electrical package and cannot be combined with the electric package option

# INSULATION OPTIONS





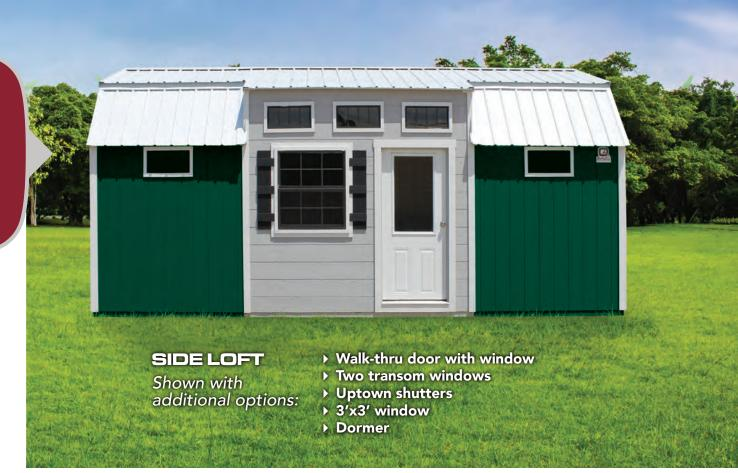


- > R-13 insulation\* available in walls and ceiling
- > R-19 insulation\* with moisture barrier protection under floor

\*Residential grade insulation

# UPTOWN SIDING\*

- 8', 10' or 12' section of horizontal siding, painted a color of your choice
- Extra trim outlining horizontal siding
  - \* Must be placed 2' from either end wall
  - \* Cannot be placed on classic buildings
  - \* Must be placed on buildings 12' or longer



# DORMER & WAINSCOT OPTIONS



Dormers are 8', 10' & 12' wide and include three transom windows



Wainscoting available on all styles and sizes



- High grade pre-primed engineered wood siding
- Choice of 16 FREE base/trim colors\*
  Custom color options available must be
  paid up front: \$500 up to 24' long buildings
  and \$1000 over 24' long buildings





- > 29 gauge metal roofing
- Choice of 12 FREE premium metal roof colors with color matched screws\*
- 40-year limited paint warranty on metal panels





#### > 10-YEAR WARRANTY

Quality Buildings, Inc. provides a warranty to the original purchaser that all of the Quality Buildings products are free from defects in material and workmanship upon delivery. We will repair or replace any component(s) that does not provide reasonable service under normal use, for a period of 10 years from the date of construction. Damage caused by storms, natural disasters, building alterations, and animals will not fall under the coverage limits of this warranty. Also we, as the manufacturer, shall not be responsible for the natural characteristics of some wood to warp, split, or twist. In addition, the warranties given by the individual product manufactures are extended to the original purchaser to include the following items:

- ▶ 5/50-year pro-rated warranty on LP Siding
- 40-year limited paint warranty on metal panels
- Limited lifetime warranty on treated skids and joists

See www.QBIUSA.com/warranty for more details.

#### • FREE DELIVERY

We offer FREE delivery within 50 miles of any Quality Buildings dealer location. This delivery service includes the setup of your building by ensuring the proper leveling and the correct operation of doors and windows. We are committed to delivering your building in a safe and timely manner. Delivery time can be affected by weather and holidays. Please consult a local dealer for the current delivery times.

#### FREE MULE SERVICE

All of our professional drivers will have a Mule with them at the time of delivery to assist with the placement of your portable building. This Mule will allow them to place the building in a position that may not be accessible by a truck and trailer, and it will help to protect your property from damage caused by a delivery vehicle. Our drivers will unload the building from their trailer and then move the building to your desired location. This is another FREE service that we are pleased to provide to all of our customers.



# THANK YOU

We at Quality Buildings would like to say thank you for being a loyal customer. Having a connection with you, whether at one of our dealer locations or online, allows us the opportunity to anticipate your needs and deliver the products and experiences you are looking for.

It has been our pleasure to serve and supply you with quality products and hope we have the opportunity of providing for you for many years to come.

Your team, Quality Buildings, Inc.



405.364.0516









QUALITY FACEBOOK

QUALITY PRICING





FIND A DEALER

**QUALITY PHONE** 













800.649.5494





**RON'S WEBSITE** 

**RON'S FACEBOOK** 

VISA | MasterCard | American Express | Discover



# OKLAHOMA & ARKANSAS PRICING 2/23

QBIUSA.com



SIZE	PRICE	36MO	48MO	60MO
8x12	\$2,990	\$145.61	\$131.15	\$116.37
10x10	\$3,145	\$158.81	\$143.03	\$126.91
10x12	\$3,430	\$187.52	\$168.89	\$149.85
12x12	\$4,050	\$228.26	\$205.58	\$182.41
12x16	\$4,930	\$138.44	\$124.68	\$110.63



SIZE	PRICE	36MO	48MO	60MO
8x12	\$3,520	\$162.98	\$146.78	\$130.24
8x16	\$4,620	\$213.91	\$192.65	\$170.94
10x12	\$4,400	\$203.72	\$183.48	\$162.80
10x16	\$4,750	\$219.93	\$198.08	\$175.75
10x20	\$6,160	\$285.21	\$256.87	\$227.92
10x24	\$7,305	\$338.22	\$304.62	\$270.29
12x12	\$4,930	\$228.26	\$205.58	\$182.41
12x16	\$5,895	\$272.94	\$245.82	\$218.12
12x20	\$7,215	\$334.05	\$300.87	\$266.96
12x24	\$8,360	\$387.07	\$348.61	\$309.32
12x30	\$9,065	\$419.71	\$378.01	\$335.41
12x36	\$11,440	\$529.67	\$477.05	\$423.28
12x42	\$13,290	\$615.33	\$554.19	\$491.73
14x30	\$12,055	\$558.15	\$502.69	\$446.04
14x36	\$14,785	\$684.55	\$616.53	\$547.05
14x42	\$16,190	\$749.60	\$675.12	\$599.03



SIZE	PRICE	36MO	48MO	60M0
8x12	\$3,345	\$154.87	\$139.49	\$123.77
8x16	\$4,445	\$205.80	\$185.36	\$164.47
10x10	\$3,650	\$169.00	\$152.21	\$135.05
10x12	\$4,180	\$193.53	\$174.31	\$154.66
10x16	\$4,575	\$211.82	\$190.78	\$169.28
10x20	\$5,940	\$275.02	\$247.70	\$219.78
10x24	\$7,130	\$330.12	\$297.32	\$263.81
12x12	\$4,750	\$219.93	\$198.08	\$175.75
12x16	\$5,720	\$264.84	\$238.52	\$211.64
12x20	\$7,020	\$325.03	\$292.73	\$259.74
12x24	\$8,185	\$378.97	\$341.31	\$302.85
12x30	\$8,890	\$411.61	\$370.71	\$328.93
12x36	\$11,265	\$521.57	\$469.75	\$416.81
12x42	\$13,200	\$611.16	\$550.44	\$488.40
14x30	\$11,880	\$550.04	\$495.40	\$439.56
14x36	\$14,610	\$676.44	\$609.24	\$540.57
14x42	\$16,720	\$774.14	\$697.22	\$618.64



SIZE	PRICE	36MO	48MO	60MO
8x12	\$3,080	\$142.60	\$128.44	\$113.96
10x10	\$3,475	\$160.89	\$144.91	\$128.58
10x12	\$3,785	\$175.25	\$157.83	\$140.05
10x16	\$4,310	\$199.55	\$179.73	\$159.47
10x20	\$5,370	\$248.63	\$223.93	\$198.69
10x24	\$6,425	\$297.48	\$267.92	\$237.73
12x12	\$4,310	\$199.55	\$179.73	\$159.47
12x16	\$5,325	\$246.55	\$222.05	\$197.03
12x20	\$6,250	\$289.38	\$260.63	\$231.25
12x24	\$7,130	\$330.12	\$297.32	\$263.81
12x30	\$8,710	\$403.27	\$363.21	\$322.27
12x36	\$10,470	\$484.76	\$436.60	\$387.39
12x42	\$12,585	\$582.69	\$524.79	\$465.65
14x30	\$11,265	\$521.57	\$469.75	\$416.81
14x36	\$13,200	\$611.16	\$550.44	\$488.40
14x42	\$15,050	\$696.82	\$627.59	\$556.85



	WI	NDOWS*				
SIZE	3X3	TRANSOM	PRICE	36MO	48MO	60MO
10x16	2	5	\$5,720	\$264.84	\$238.52	\$211.64
10x20	2	7	\$6,425	\$297.48	\$267.92	\$237.73
12x24	4	9	\$9,240	\$427.81	\$385.31	\$341.88
12x30	6	12	\$11,615	\$537.77	\$484.35	\$429.76
12x36	8	14	\$13,815	\$639.63	\$576.09	\$511.16
12x42	10	17	\$16,060	\$743.58	\$669.70	\$594.22
14x30	6	12	\$13,640	\$631.53	\$568.79	\$504.68
14x36	8	14	\$16,280	\$753.76	\$678.88	\$602.36
14x42	10	17	\$18,700	\$865.81	\$779.79	\$691.90



SIZE	PRICE	36MO	48MO	60MO
12x16	\$6,510	\$301.41	\$271.47	\$240.87
12x20	\$7,545	\$349.33	\$314.63	\$279.17
12x24	\$8,405	\$389.15	\$350.49	\$310.99
12x30	\$10,030	\$464.39	\$418.25	\$371.11
12x36	\$11,790	\$545.88	\$491.64	\$436.23
12x42	\$13,815	\$639.63	\$576.09	\$511.16
14x30	\$12,515	\$579.44	\$521.88	\$463.06
14x36	\$14,520	\$672.28	\$605.48	\$537.24
14x42	\$16,105	\$745.66	\$671.58	\$595.89



SIZE	PRICE	36MO	48MO	60MO
8x16	\$5,280	\$244.46	\$220.18	\$195.36
10x18	\$6,270	\$290.30	\$261.46	\$231.99
12x24	\$8,975	\$415.54	\$374.26	\$332.08
12x30	\$10,295	\$476.66	\$429.30	\$380.92
12x36	\$12,585	\$582.69	\$524.79	\$465.65
12x42	\$13,990	\$647.74	\$583.38	\$517.63
14x30	\$13,290	\$615.33	\$554.19	\$491.73
14x36	\$15,575	\$721.12	\$649.48	\$576.28
14x42	\$16,940	\$784.32	\$706.40	\$626.78



SIZE	PRICE	36MO	48MO	60MO
12x24	\$7,830	\$362.53	\$326.51	\$289.71
12x30	\$9,505	\$440.08	\$396.36	\$351.69
12x36	\$11,265	\$521.57	\$469.75	\$416.81
12x42	\$13,200	\$611.16	\$550.44	\$488.40
14x30	\$11,970	\$554.21	\$499.15	\$442.89
14x36	\$13,905	\$643.80	\$579.84	\$514.49
14x42	\$14,870	\$688.48	\$620.08	\$550.19

## INDUSTRY LEADING 10-YEAR WARRANTY

## ELECTRIC & INSULATION OPTIONS AVAILABLE

NO CREDIT CHECK NO DEPOSIT

#### FREE PREMIUM METAL ROOF UPGRADE

**7-DAY DELIVERY**OPTION AVAILABLE

#### Porches only available on Office and Open Porch Office:



SIZE	PRICE	36MO	48MO	60MO	
8′	\$400	\$18.52	\$16.68	\$14.80	
Available on buildings 18' - 42' long					
12' \$600 \$27.78 \$25.02 \$22.20					
Available on buildings 30' - 42' long					



SIZE	PRICE	36MO	48MO	60MO		
8′	\$400	\$18.52	\$16.68	\$14.80		
Available on buildings 18' - 42' long						
12′	\$600	\$27.78	\$25.02	\$22.20		
Available on buildings 30' - 42' long						





INFORMATION AND PRICES ARE SUBJECT TO CHANGE WITHOUT NOTICE.
TAXES NOT INCLUDED IN PRICING.

#### **PRICING - OPTIONS**

SIDING	PRICE	36MO	48MO	60MO
Wainscot - Smart Panel	\$12 x length	\$0.56 x length	\$0.50 x length	\$0.44 x length
Uptown Siding 8'	\$400	\$18.52	\$16.68	\$14.80
Uptown Siding 10'	\$400	\$18.52	\$16.68	\$14.80
Uptown Siding 12'	\$400	\$18.52	\$16.68	\$14.80

DORMER	PRICE	36MO	48MO	60MO
8' Dormer	\$1,000	\$46.30	\$41.70	\$37.00
10' Dormer	\$1,200	\$55.56	\$50.04	\$44.40
12' Dormer	\$1,400	\$64.82	\$58.38	\$51.80

Upgrade dormer transoms to insulated double pane – add \$150

WINDOWS	PRICE	36MO	48MO	60MO
2' x 3' Window (Single Pane)	\$125	\$5.79	\$5.21	\$4.63
2' x 3' Window (Insulated Double Pane)	\$250	\$11.58	\$10.43	\$9.25
3' x 3' Window (SP)	\$150	\$6.95	\$6.26	\$5.55
3' x 3' Window (IDP)	\$300	\$13.89	\$12.51	\$11.10
3' x 5' Window (IDP) *only available with 8' walls	\$325	\$15.05	\$13.55	\$12.03
24" x 10" Transom Window (SP)	\$75	\$3.47	\$3.12	\$2.77
24" x 10" Transom Window (IDP)	\$125	\$5.79	\$5.21	\$4.63
12" x 60" Vertical Transom Window (IDP)	\$250	\$11.58	\$10.43	\$9.25
3' x 2' Sliding Window (IDP)	\$250	\$11.58	\$10.43	\$9.25

DOORS	PRICE	36MO	48MO	60MO
3' Steel Door	\$225	\$10.41	\$9.38	\$8.32
3' Steel Door with Window	\$275	\$12.73	\$11.46	\$10.17
3' Steel Door with Full Glass Window	\$325	\$15.05	\$13.55	\$12.03
Double Wood Door 4' & 6' Opening	\$175	\$8.10	\$7.30	\$6.48
6' x 6' Roll-up Door (white only) - not available on classic & utility w/6' walls	\$700	\$32.41	\$29.19	\$25.90
8' x 7' Roll-up Door (white only) - only available on garage & utility w/8' walls	\$750	\$34.73	\$31.28	\$27.75

LOFTS	PRICE	36MO	48MO	60MO
8' x 4' Additional Storage Loft	\$100	\$4.63	\$4.17	\$3.70
10' x 4' Additional Storage Loft	\$125	\$5.79	\$5.21	\$4.63
12' x 4' Additional Storage Loft	\$150	\$6.95	\$6.26	\$5.55
14' x 4' Additional Storage Loft	\$175	\$8.10	\$7.30	\$6.48

WALLS - SHELVING	PRICE	36MO	48MO	60MO
8' Walls on Utility Style Under 16'	\$100	\$4.63	\$4.17	\$3.70
12" Shelving (min 8' long) priced per running foot  Available heights: 32" 48" 64"	\$4	\$0.18	\$0.16	\$0.14

WORKBENCH-PEGBOARD	PRICE	36MO	48MO	60MO
Workbench (32"H, 24"D, 3/4" plywood) priced per running foot (min 8' long)	\$20	\$0.93	\$0.83	\$0.74
Pegboard (4' x 8') Mounted Height 72"	\$50	\$2.31	\$2.08	\$1.85

PORCH RAILING - SHUTTERS	PRICE	36MO	48MO	60MO
Porch Railing – Office/Open Porch Office	\$175	\$8.10	\$7.29	\$6.47
Regular Shutters – per Window	\$50	\$2.31	\$2.08	\$1.85
Uptown Shutters – per Window	\$50	\$2.31	\$2.08	\$1.85

ELECTRIC	PRICE	36MO	48MO	60MO
Package includes 12 gauge wiring, four plugs (installed 42" from the floor), two keyless lights, one switch and one breaker box.  Additional plugs and lights: \$50 each	\$750	\$34.72	\$31.28	\$27.75
Pre-drilled Studs - NO WIRE	\$200	\$9.26	\$8.34	\$7.40

#### INSULATION

R-13 insulation available in walls and ceiling – see dealer for pricing

R-19 insulation with moisture barrier protection under floor – \$1.60 sq/ft

FLOORING	PRICE
Tongue and Groove Flooring	FREE